



Inspired by the Sun

March 2010

Disclaimer



This presentation does not constitute an offer to sell or issue or the solicitation of an offer to buy or acquire securities of ReneSola Ltd (the "Company") in any jurisdiction or an inducement to enter into investment activity, nor may it or any part of it form the basis of or be relied on in connection with any contract or commitment whatsoever.

The information herein has been prepared by the Company solely for use in this presentation. The information contained in this presentation has not been independently verified. No representation, warranty or undertaking, express or implied, is made as to, and no reliance should be placed on, the fairness, accuracy, completeness or correctness of the information or the opinions contained herein. None of the Company or any of its affiliates, advisors or representatives will be liable (in negligence or otherwise) for any loss howsoever arising from any use of this presentation or its contents or otherwise arising in connection with the presentation.

By attending this presentation, participants agree not to remove this document, or any materials provided in connection herewith, from the conference room where such documents are provided. Participants agree further not to photograph, copy or otherwise reproduce these materials in any form or pass on these materials to any other person for any purpose, during the presentation or while in the conference room. Participants must return this presentation and all others materials provided in connection herewith to the Company at the completion of the presentation.

Safe Harbor Statement



This presentation may contain forward-looking statements and management may make additional forward-looking statements in response to your questions. These statements are made under the "safe harbor" provisions of the U.S. Private Securities Litigation Reform Act of 1995. These forward-looking statements can be identified by terminology such as "will," "expects," "anticipates," "future," "intends," "plans," "believes," "estimates," "confident" and similar statements. Statements that are not historical facts, including statements concerning our beliefs, forecasts, estimates and expectations, are forward-looking statements. Forward-looking statements involve inherent risks and uncertainties that could cause actual results to differ materially from those projected or anticipated, including risks related to: the risk that our results of operations may fluctuate from period to period; the risk of PRC governmental policy changes; the risk that we face intense competition from other solar companies; the risk that PRC economic, political and social conditions as well as government policies can affect our business and other risks outlined in our public filings with the Securities and Exchange Commission, including our registration statement on Form F-1, as amended.

The forward-looking statements made in this presentation relate only to events or information as of the date on which the statements are made in this presentation. Except as required by law, we undertake no obligation to update or revise publicly any forward-looking statements, whether as a result of new information, future events or otherwise, after the date on which the statements are made or to reflect the occurrence of unanticipated events.



Mission

Our mission is to deliver high-quality, cost-competitive solar products and solutions to leading global solar companies

<u>Vision</u>

Our vision is to become a worldwide leader in the solar power industry by offering clean energy solutions through OEM manufacturing services and a diversified selection of solar power products based on technological innovation and efficient operations

<u>Strategy</u>

Our Strategy is to become world's leading low cost wafer producer with strong long term customer relationships, complemented by downstream OEM service platform




Company Highlights

2010 Guidance & Current Market Conditions

Financial Highlights

Company Facts and Shareholding Structure







Company Highlights



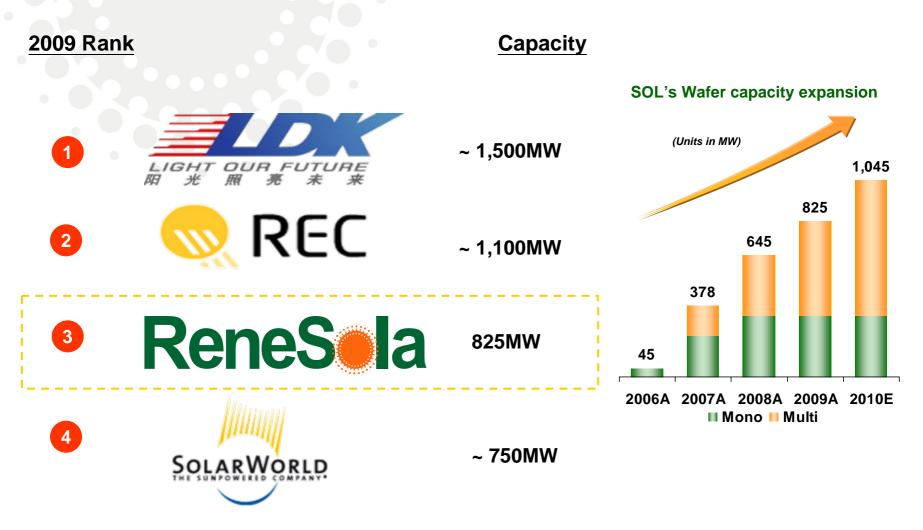
ReneSola – A Leading Global Solar Wafer Producer

Dual Listed in NYSE (SOL) and AIM (SOLA.L)

- One of biggest wafer producers by capacity
- Possess one of the lowest cost structures
- Strong emphasis on technology development and innovations
- In-house polysilicon production helps to mitigate raw material price volatilities
- Downstream capacities provide OEM services to core wafer customers in order to strengthen relationships
- 8-9% of global market share achieved within a network of top global solar companies in 2009, and aims to have 10-12% market share in 2010



One of the biggest wafer manufacturers in the world by capacity



ReneSela

Cost competitive wafer manufacturing



Costs reduction road map







Cost reduction initiatives

Optimize supply chain management through economies of scale

- Localization of graphite and crucibles procurement
- Diversification of steel wire and crucible suppliers
- Recycling of slurry and SiC

Partnership with equipment manufacturers

- Customization of equipment according to specifications
- Domestic production of equipment components

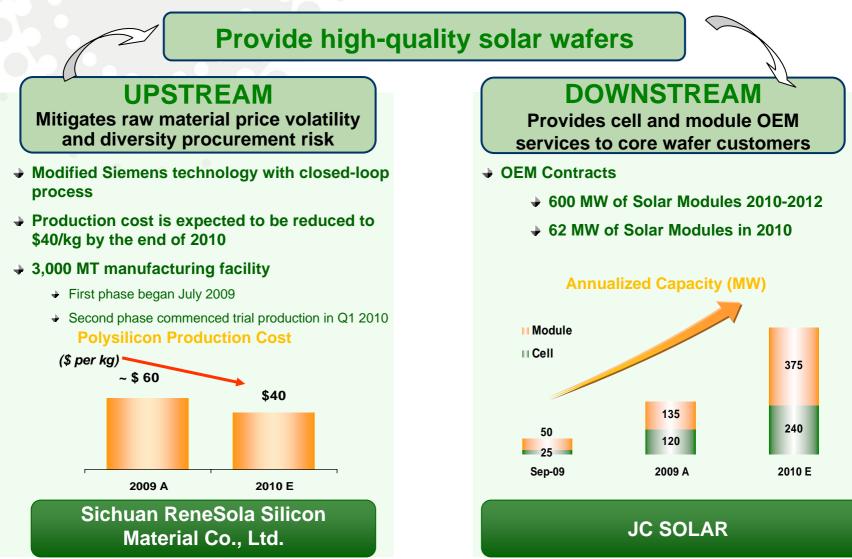


Technology development and innovation

- Optimization of thermal field in order to reduce energy consumption
- Increase the utilization of recycled slurry
- Unique Bi-directional cutting technology to reduce steel wire consumption
- Diamond wire saw to replace steel wire saw to reduce the dependence on SiC and slurry
- Muliti-PV-Crystalline furnaces to produce Mono-PV-Crystalline rods
- Larger size wafers to improve efficiency
- Development of new products
 - Gallium doped wafer to reduce rate of degradation
 - Development of N type wafer to improve efficiency and consequentially reduce polysilicon consumption rate



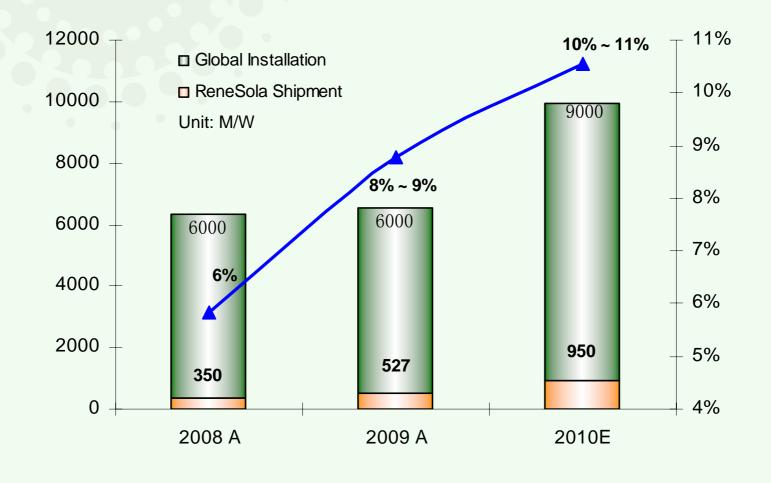
Upstream polysilicon production and downstream OEM services





8% ~ 9% of global Market share in 2009

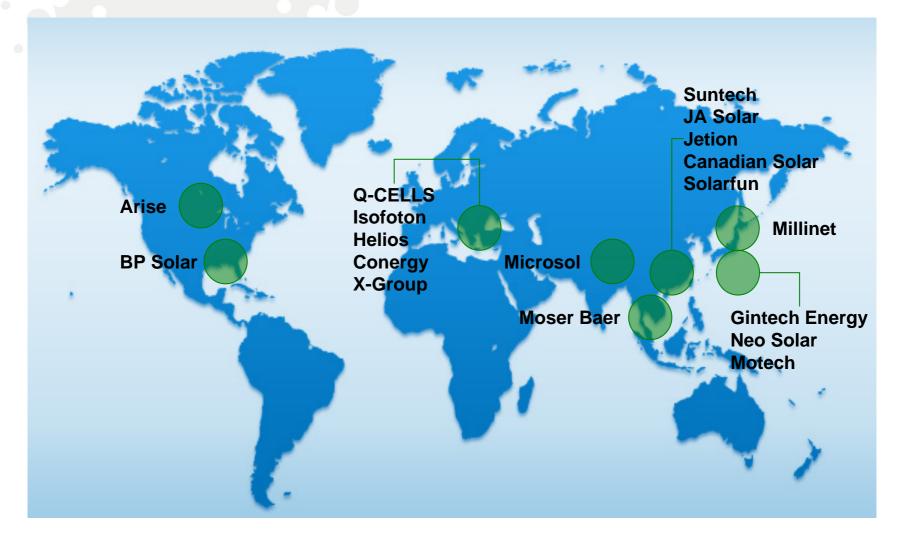
expect 10 -11% global market share in 2010



Source: Company estimates



A network of best known global solar customers









Current Market & 2010 Guidance



Market Conditions

- Stabilizing pricing trend and strong demand in 1H 2010
- Tight wafer supply and price increases for the first time since Q3 2008
- The anticipated German Feed-in-tariffs cuts will continue to favor low cost Chinese producers and the industry is likely to see accelerated OEM trends
- Indications show in addition to the German installations, China, U.S., Spain, Italy, Japan are all likely to see incremental growths in 2010
- China's central government has set encouraging directions for the development of renewable energies, including solar.




2010 Guidance

Stabilization in upstream pricing should lead to increasing profitability next year

- Expect to ship 900~950MW of products
- Expect 17% 20% Gross Profit Margin

2010 Capacities expansions and projected CAPEX

Capacities	2009 A	2010 E
Polysilicon	3000MT	3000MT
Wafer	825MW	1045MW
Cell/Module	120MW/135MW	240MW/375MW
CAPEX	US\$239mn	US\$125mn
Full year solar product shipment	527 MW	900 MW ~ 950 MW







Financial Highlights


Financial Performance



US\$ Million	2006	2007	2008	2009
Revenue	84.4	249.0	670.4	510.4
Gross margin	29.3%	21.5%	-2.1% (18.5%*)	-7.3% (6.7%*)
Opex as % of revenues	3.0%	4.1%	5.1% (4.8%*)	10.5% (7.6%*)
Operating margin	26.4%	17.4%	-7.2% (13.7%*)	-17.7% (-0.9%*)
Net margin	30.0%	17.2%	-8.2% (10.1%*)	-28.0% (4.3%*)

Note: * Excludes inventory write-downs of \$137.0 million in 2008, inventory write-downs of \$71.3 million in 2009, provision of \$14.6 million in 2009, and includes \$6.0 million purchase commitment reversal in 2009.

US\$ Million	Balance Sheet Summary				
	31-Dec-08	31-Mar-09	30-Jun-09	30-Sep-09	31-Dec-09
Cash and Cash Equivalents	112.3	172.6	173.5	95.2	106.8
Short-term Borrowings	192.0	277.0	347.9	312.6	344.0
Long-term Borrowings	32.8	135.7	159.6	170.7	203.9
Convertible Notes	138.9	139.1	99.0	99.3	32.5



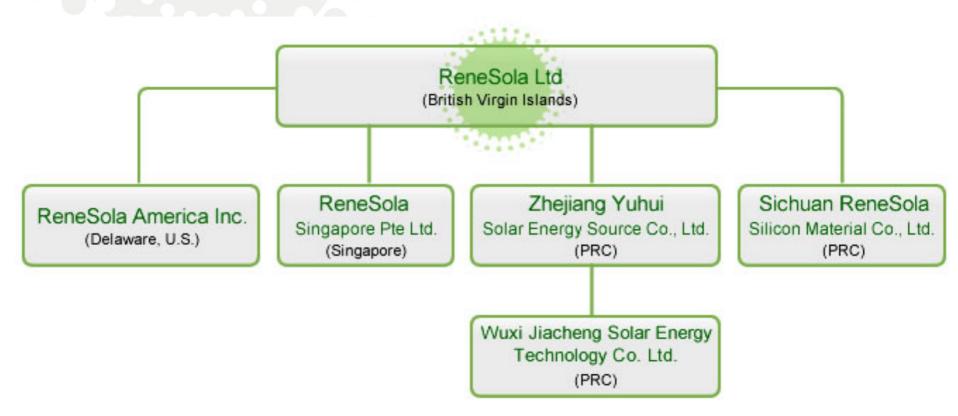




Company and Shareholding Structure

Company Structure





Dual Listed in NYSE and AIM



Stock Exchange:	NYSE
Listing Date:	29 – January – 2008
Ticker Symbol :	SOL
Total ADSs outstanding:	47,263,116 (as of Mar 15, 2010)
Total ordinary shares outstanding:	172,624,912
Stock Exchange:	AIM
Listing Date:	8 – August – 2006
Ticker Symbol :	SOLA.L
Total ordinary shares outstanding:	172,624,912

Shareholder structure



Name	ORD Shares	Percentage
Free Float	98,169,016	67%
Mr. Xianshou Li & Mr. Zhengmin Lian	37,454,939	22%
Mr. Yuncai Wu & Mr. Xiangjun Dong	19,294,970	11%





Thank you!

ReneSola Ltd Email: <u>ir@renesola.com</u>

www.renesola.com